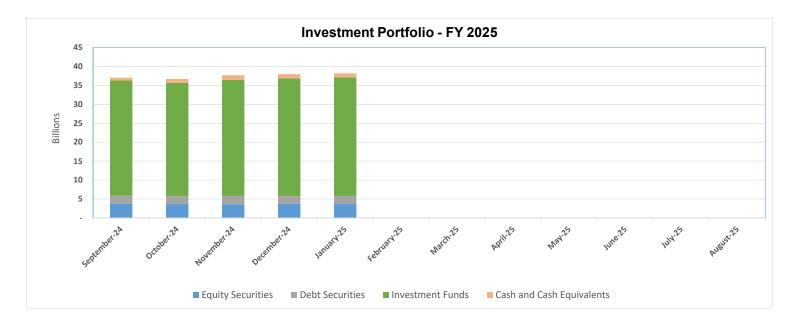
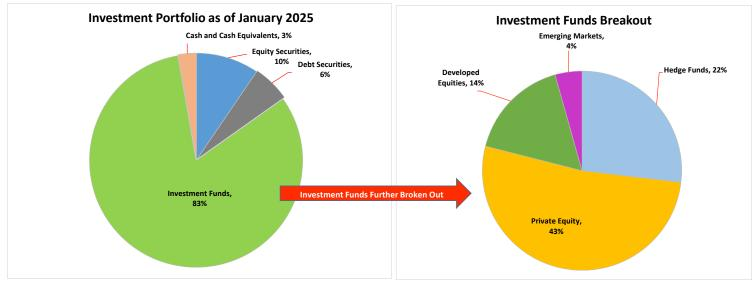
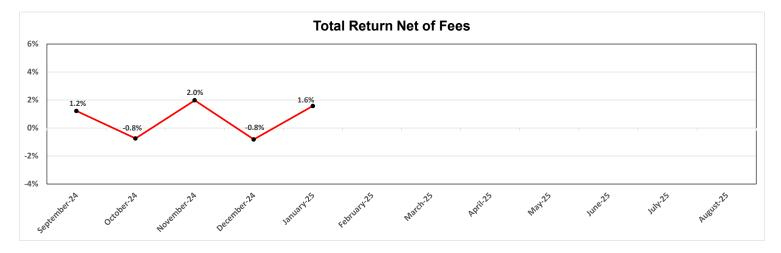
PUF Executive Summary of Investments For the Period Ending January 31, 2025







PERMANENT UNIVERSITY FUND SUMMARY OF INVESTMENTS 01/31/2025

		<i>a</i> /	CONSOLIDATED	
	CONSOLIDATED COST	%	VALUE	%
Equity Securities				
Domestic Common Stocks	1,351,824,038.84	4.15%	1,755,040,164.82	4.62%
Foreign Common Stocks	1,685,196,021.52	5.17%	1,884,642,039.64	4.97%
Other - Equity Securities	-	0.00%	3,736.24	0.00%
Total - Equity Securities	3,037,020,060.36	9.32%	3,639,685,940.70	9.59%
Preferred Stock				
Foreign Preferred Stocks	36,373,975.97	0.11%	35,345,194.07	0.09%
Total - Preferred Stock	36,373,975.97	0.11%	35,345,194.07	0.09%
Debt Securities				
U. S. Government Obligations	1,738,450,616.39	5.34%	1,623,385,446.58	4.28%
Foreign Government and Provincial Obligations	357,593,344.67	1.10%	329,379,478.38	0.87%
Corporate Obligations	204,940,107.29	0.63%	206,047,195.04	0.54%
Total - Debt Securities	2,300,984,068.35	7.07%	2,158,812,120.00	5.69%
Purchased Options	394,263.11	0.00%	346,378.62	0.00%
Investment Funds				
Hedge Funds	6,644,408,488.08	20.40%	8,391,088,063.99	22.11%
Private Equity	15,102,409,552.45	46.37%	16,251,692,677.54	42.82%
Developed Equities	3,471,662,934.56	10.66%	5,192,080,069.77	13.68%
Emerging Markets	1,103,756,613.71	3.39%	1,371,144,616.12	3.61%
Fixed Income	77,019,109.71	0.24%	102,134,987.45	0.27%
Other	34,531,409.14	0.11%	27,401,636.56	0.07%
Γotal - Investment Funds	26,433,788,107.65	81.17%	31,335,542,051.43	82.56%
Physical Commodities		0.00%	-	0.00%
Cash and Cash Equivalents	1,042,168,577.54 (1)	3.20%	1,043,757,905.20 (1)	2.75%
Total Investments in Securities	32,850,729,052.98	100.87%	38,213,489,590.02	100.68%
	-	-	-	-
Other Net Assets and Liabilities				
Deposit with Brokers for Derivative Contracts	106,627,084.74		106,627,084.74	
Swap Assets	69,833,095.03		112,540,480.01	
Unrealized Gains on Foreign Forwards			8,769,492.90	
Futures Contracts Assets	10,319,277.86		10,319,277.86	
Receivable for Investment Securities Sold	404,199,975.66		403,867,769.45	
Accrued Income Receivable	39,778,232.58		39,778,232.58	
Prepaid Expenses	6,474,483.41		6,474,483.41	
Miscellaneous Receivables	883.53		883.53	
Payable to Brokers for Collateral Held	(36,623,713.00)		(36,623,713.00)	
Options Written	(330,877.60)		(229,251.57)	
Duran Linkilitian	(58,928,495.20)		(74,481,047.91)	
			(12,415,436.23)	
Inrealized Losses on Foreign Forwards				
Inrealized Losses on Foreign Forwards Futures Contracts Liabilities	(16,056,564.78)		(16,056,564.78)	
Jnrealized Losses on Foreign Forwards Futures Contracts Liabilities Payable for Investments Purchased	(16,056,564.78) (787,666,780.49)		(16,056,564.78) (788,153,675.80)	
Swap Liabilities Jnrealized Losses on Foreign Forwards Futures Contracts Liabilities Payable for Investments Purchased Other Payables	(787,666,780.49) (18,305,137.19)		(788,153,675.80) (18,305,137.25)	
Jnrealized Losses on Foreign Forwards Futures Contracts Liabilities Payable for Investments Purchased Other Payables	(787,666,780.49)	-0.87%	(788,153,675.80)	-0.68%
Unrealized Losses on Foreign Forwards Futures Contracts Liabilities Payable for Investments Purchased Other Payables Fotal - Other Net Assets and Liabilities	(787,666,780.49) (18,305,137.19) (280,678,535.45)		(788,153,675.80) (18,305,137.25) (257,887,122.06)	
Unrealized Losses on Foreign Forwards Futures Contracts Liabilities Payable for Investments Purchased Other Payables Fotal - Other Net Assets and Liabilities	(787,666,780.49) (18,305,137.19)	100.00%	(788,153,675.80) (18,305,137.25)	-0.68%
Jnrealized Losses on Foreign Forwards Futures Contracts Liabilities Payable for Investments Purchased	(787,666,780.49) (18,305,137.19) (280,678,535.45)		(788,153,675.80) (18,305,137.25) (257,887,122.06)	

(1) Cash & Equivalents includes amounts allocated to various investment managers in the Fund and is considered for asset allocation purposes to be invested in the asset class for which a manager invests (equity, fixed income).

Note: Values do not include cash collateral for securities on loan and offsetting liability nor PUF Land Grants managed by the University Lands Office with a value of \$10,391,422,332 at 8/31/2024.